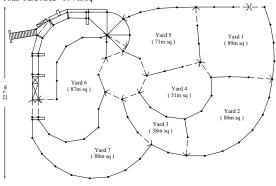
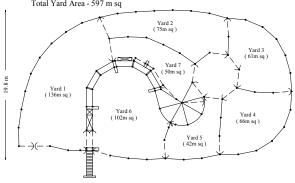


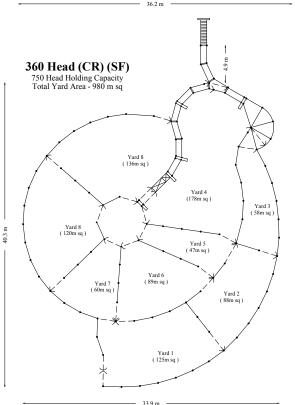
Curved Ratcheting Safety Force

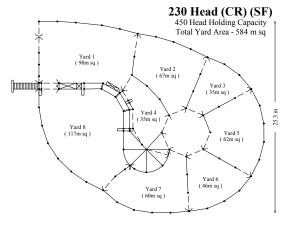
210 Head (CR) (SF) 460 Head Holding Capacity Total Yard Area - 604 m sq

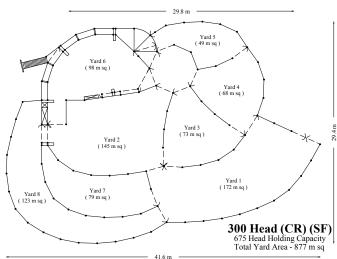


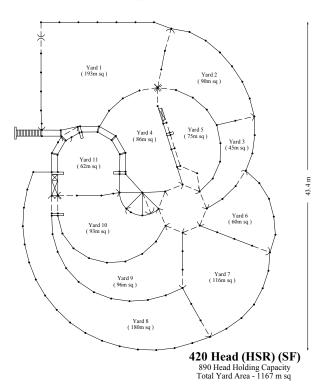
250 Head (CR) (SF) 450 Head Holding Capacity Total Yard Area - 597 m sq











— 33.5 m